
Logging into Curriculum Management System

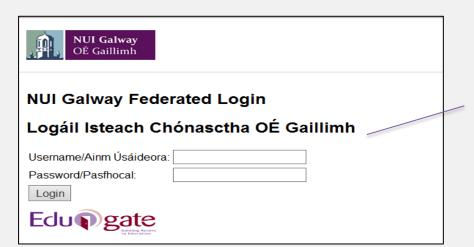
Accessing the Curriculum Management System

- To access AKARI click https://nuig.akarisoftware.com/curriculum/
- Log in using the Federated Access



Click on this link

• Enter Username and Password using staff ID and PC password



Use your details to log in i.e your staff ID no and your PC password

SUPPORT:


There are three types of support channels for this service depending on the issue/request. However, please visit the <u>Curriculum Management FAQ</u> page before logging a support request.

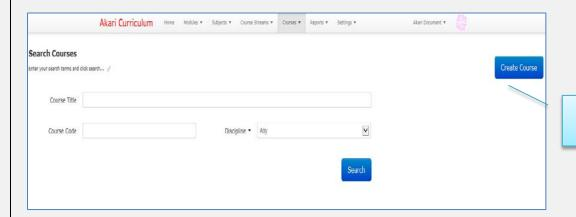
<u>Technical Issues</u>: All Technical issues such as account creation, access to service and performance issues should be directed to the <u>Service Desk</u>.

<u>Curriculum Issues:</u> Curriculum/Syllabus support queries, issues and requests should be directed to the Syllabus Team in <u>Academic Records</u>. Please visit the <u>Akari Helpdesk</u>.

CELT: Issues with adding instructors on blackboard should be directed to CELT

Creating a New Course





Click on 'Create Course'

